



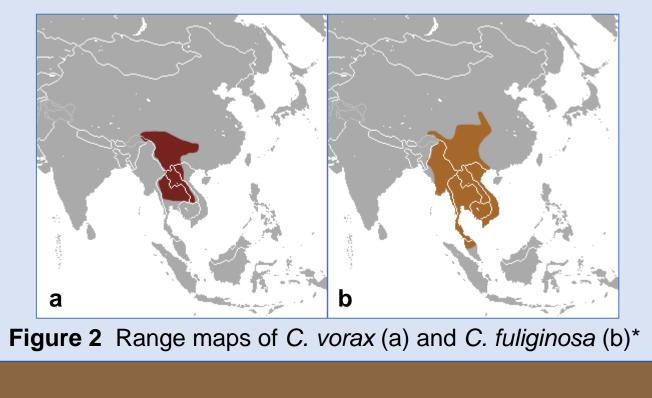
Objective

• Sequence voucher specimens to clarify phylogenetic relationships and identify cryptic species among the diverse shrew genus Crocidura, specifically among western Indochinese taxa.

Introduction

- Crocidura is a genus of shrews found throughout Africa and Eurasia. Encompassing over 200 species, it is the most species-rich mammalian genus¹.
- Many of these species were differentiated using phenotypic characters, which is problematic because of the highly conserved morphology of the group¹. Therefore, the validity of many species is uncertain.
- Many Crocidura shrews inhabit remote, largely inaccessible habitats that are prone to political conflict, making observation and collection of species of interest extremely difficult¹.
- This study aimed to extract DNA from USNM voucher specimens to reconstruct phylogenetic relationships within the genus and potentially reveal cryptic species.
- Particular attention was given to samples acquired during a 2003/04 field expedition to Myanmar assigned to C. vorax (USNM 583806, 583807, 583791, 584374) and *C. fuliginosa* (USNM 583814); cytochrome b sequencing was used to place them in a phylogenetic context.



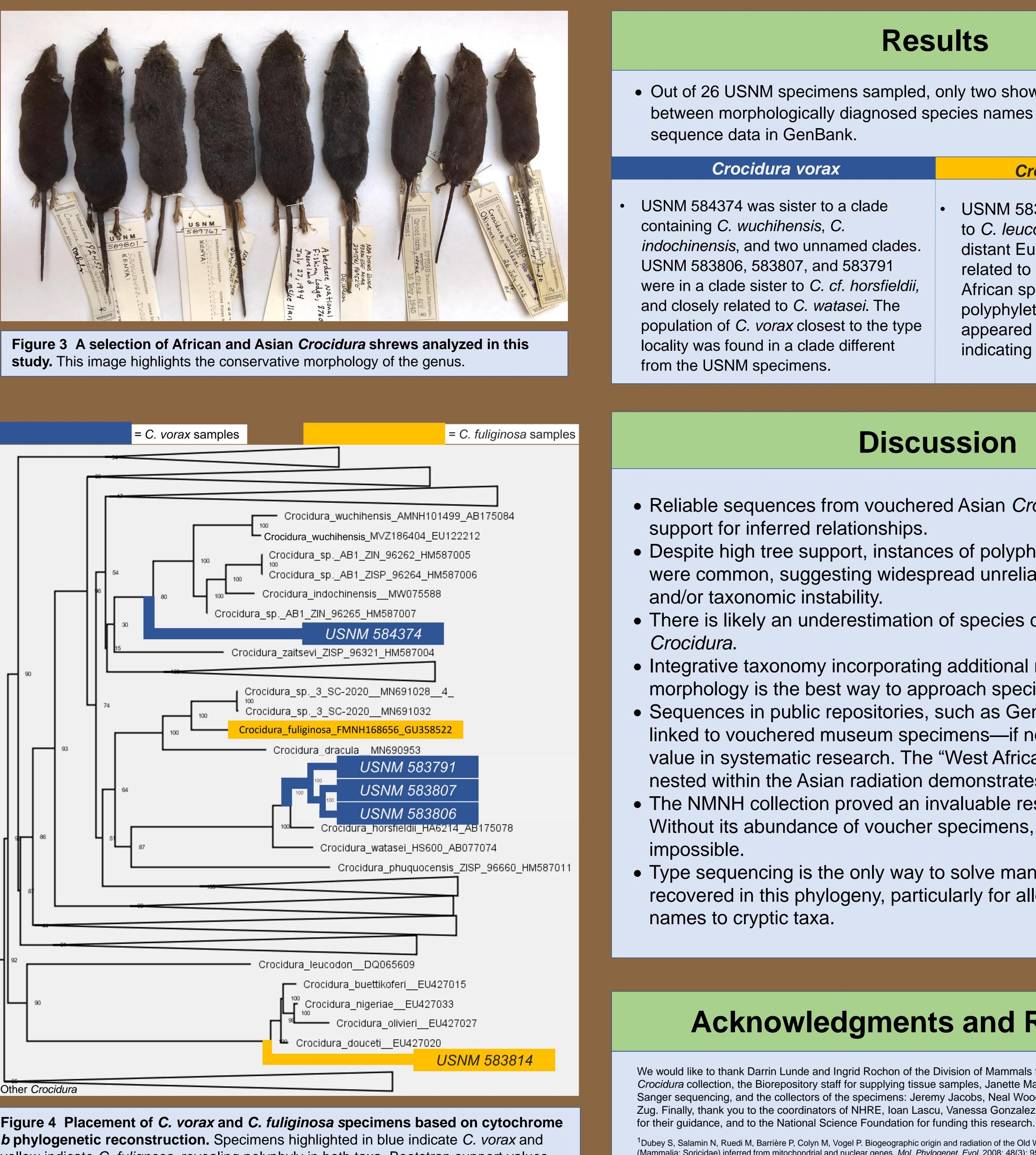


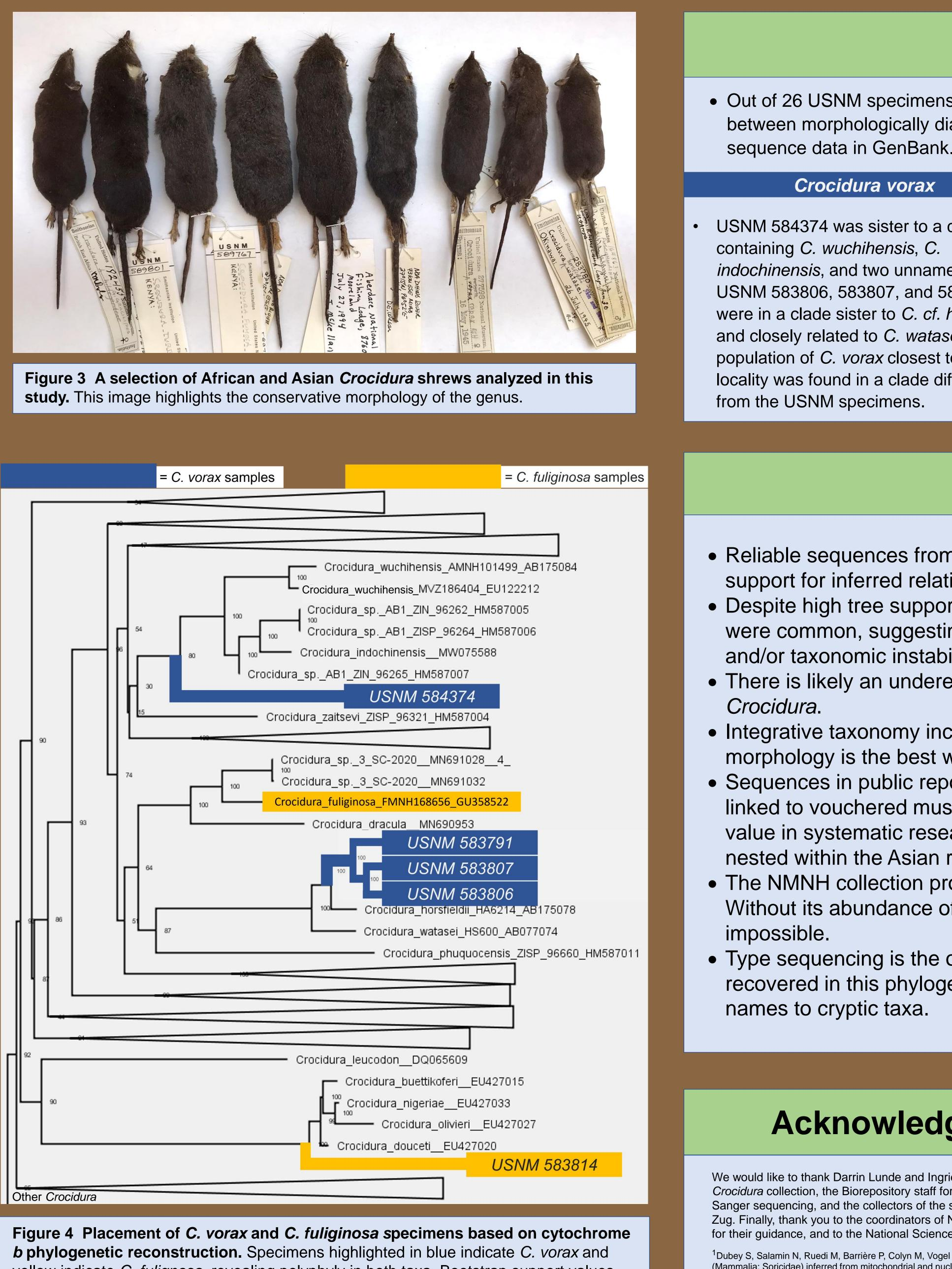
Methods

- 52 specimens across 21 morphologically diagnosed species were sampled in the NMNH Biorepository, including four unidentified *Crocidura* shrews.
- Samples were digested with proteinase K.
- Performed DNA extraction and purification using MagBinding Beads.
- Full cytochrome b gene (high-quality DNA) and 255-base-pair fragments (low-quality / fragmented DNA) were amplified by PCR using a BioRad T100 Thermocycler.
- Performed Sanger sequencing using an ABI 3130 Capillary sequencer. • Sequence quality filtered / sequences aligned in Geneious Prime using MAFFT.
- Model selection and phylogenetic inference (through a maximum likelihood approach) were conducted simultaneously with ModelFinder and IQ-TREE, using our data plus additional published Crocidura sequences from GenBank.

Demonstrating the Value of Natural History Collections: Systematics of Crocidura Shrews with Voucher Specimens

Daniel A. Galvet^{1,2}, Arlo D. Hinckley², Melissa T.R. Hawkins² ¹Quinnipiac University, Hamden, Connecticut, USA ²Department of Vertebrate Zoology, National Museum of Natural History, Smithsonian Institution, Washington, DC, USA





yellow indicate *C. fulignosa*, revealing polyphyly in both taxa. Bootstrap support values are shown at each node, indicating high support for the position of the specimens. Several clades have been collapsed for clarity.

*Range maps by IUCN Red List of Threatened Species, species assessors and the authors of the spatial data., CC BY-SA 3.0, https://commons.wikimedia.org/w/index.php?curid=12432285 (a); https://commons.wikimedia.org/w/index.php?curid=12431510 (b)





Results

• Out of 26 USNM specimens sampled, only two showed strong congruence between morphologically diagnosed species names and the names linked to

Crocidura fuliginosa

• USNM 583814 was apparently sister to C. leucodon—a geographically distant Eurasian species—and closely related to a clade of apparently West African species, some of which were polyphyletic. *C. fuliginosa* also appeared elsewhere on the tree, indicating polyphyly.

Discussion

• Reliable sequences from vouchered Asian *Crocidura* bolsters

• Despite high tree support, instances of polyphyly and paraphyly were common, suggesting widespread unreliable field identification

There is likely an underestimation of species diversity in Myanma

 Integrative taxonomy incorporating additional nuclear loci and morphology is the best way to approach species complexes. • Sequences in public repositories, such as GenBank, ought to be linked to vouchered museum specimens—if not, they have little value in systematic research. The "West African" Crocidura clade nested within the Asian radiation demonstrates the need for this. • The NMNH collection proved an invaluable resource in this study. Without its abundance of voucher specimens, this work would be

• Type sequencing is the only way to solve many of the issues recovered in this phylogeny, particularly for allocating proper species

Acknowledgments and References

We would like to thank Darrin Lunde and Ingrid Rochon of the Division of Mammals for assistance with the Crocidura collection, the Biorepository staff for supplying tissue samples, Janette Madera for performing Sanger sequencing, and the collectors of the specimens: Jeremy Jacobs, Neal Woodman, and George Zug. Finally, thank you to the coordinators of NHRE, Ioan Lascu, Vanessa Gonzalez, and Virginia Power,

¹Dubey S, Salamin N, Ruedi M, Barrière P, Colyn M, Vogel P. Biogeographic origin and radiation of the Old World crocidurine shrews (Mammalia: Soricidae) inferred from mitochondrial and nuclear genes. *Mol. Phylogenet. Evol.* 2008; 48(3): 953–963.

