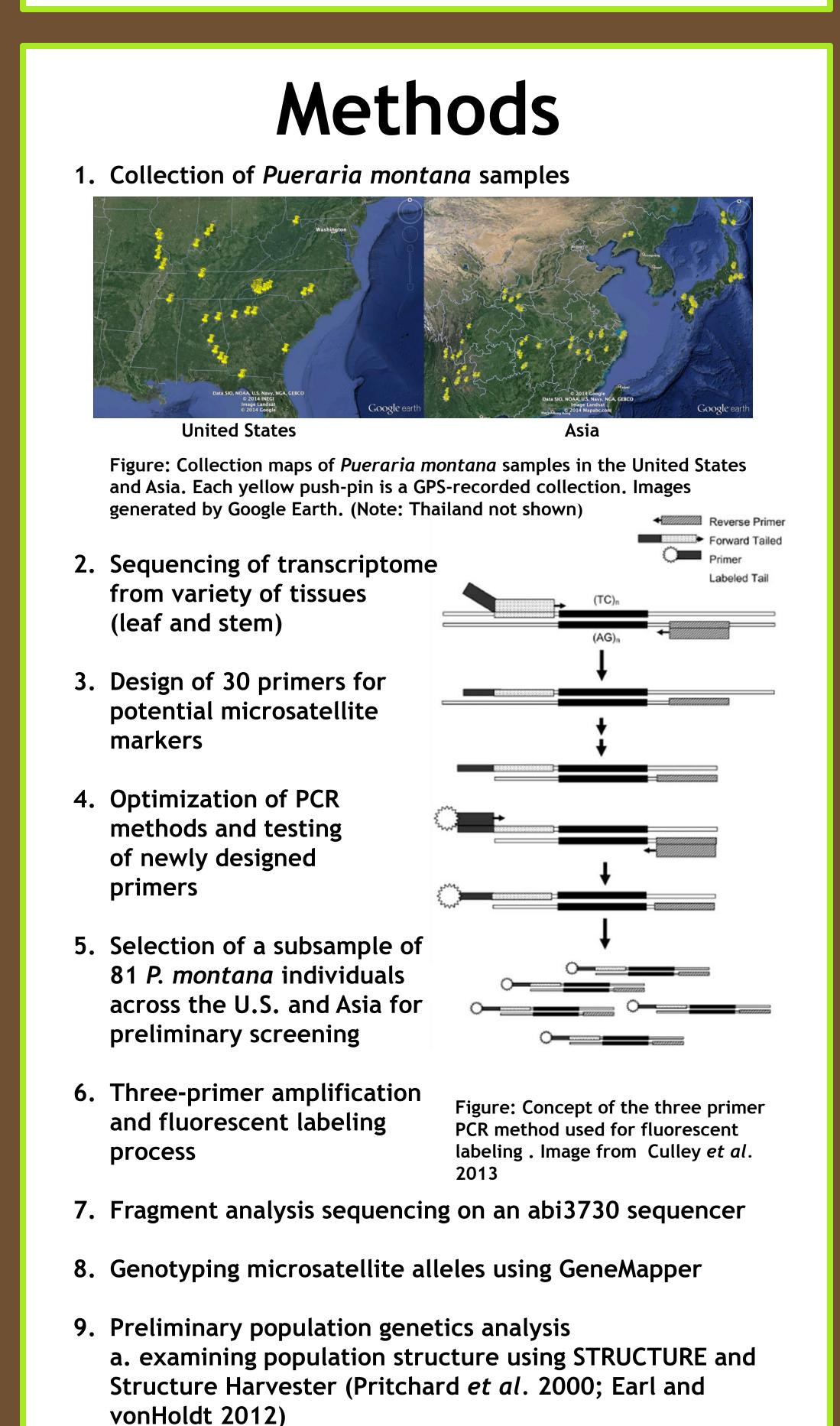


Smithsonian *National Museum of Natural History*

Background

Kudzu is the common name for the species Pueraria montana var. lobata, a vine from the pea family Fabaceae. The genus is native to Asia, but was introduced into the United States a the 1876 (Miller and Edwards 1983). It has since grown to cover over 3 million hectacres of the United States, and in 1997 Congress listed kudzu as a Federal Noxious Weed (Blaustein 2001). The species displays traits that enhance its invasive nature (Forseth and Innis 2004). A previous genetic study of *P. montana* in the U.S. concluded that the populations showed a high level of genetic diversity (Pappert et al. 2000). The objectives of my project are as follows:

- Develop, characterize, and optimize new microsatellite markers for kudzu from amplification to use for fragment analysis
- Demonstrate microsatellite usefulness by performing a preliminary population genetics investigation of a sample of 81 *P. montana* DNA samples



b. generation of diversity statistics using Arlequin (Excoffier and Lischler 2010)

Characterizing new microsatellite markers for the invasive vine Kudzu, Pueraria montana

Dennis Zhu¹², Matthew Hansen¹, Ashley Egan¹ 1Smithsonian National Museum of Natural History, Department of Botany 2University of Missouri-Columbia, Department of Biochemistry

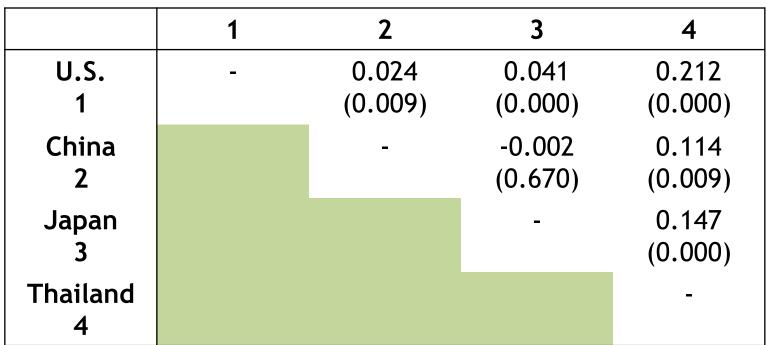


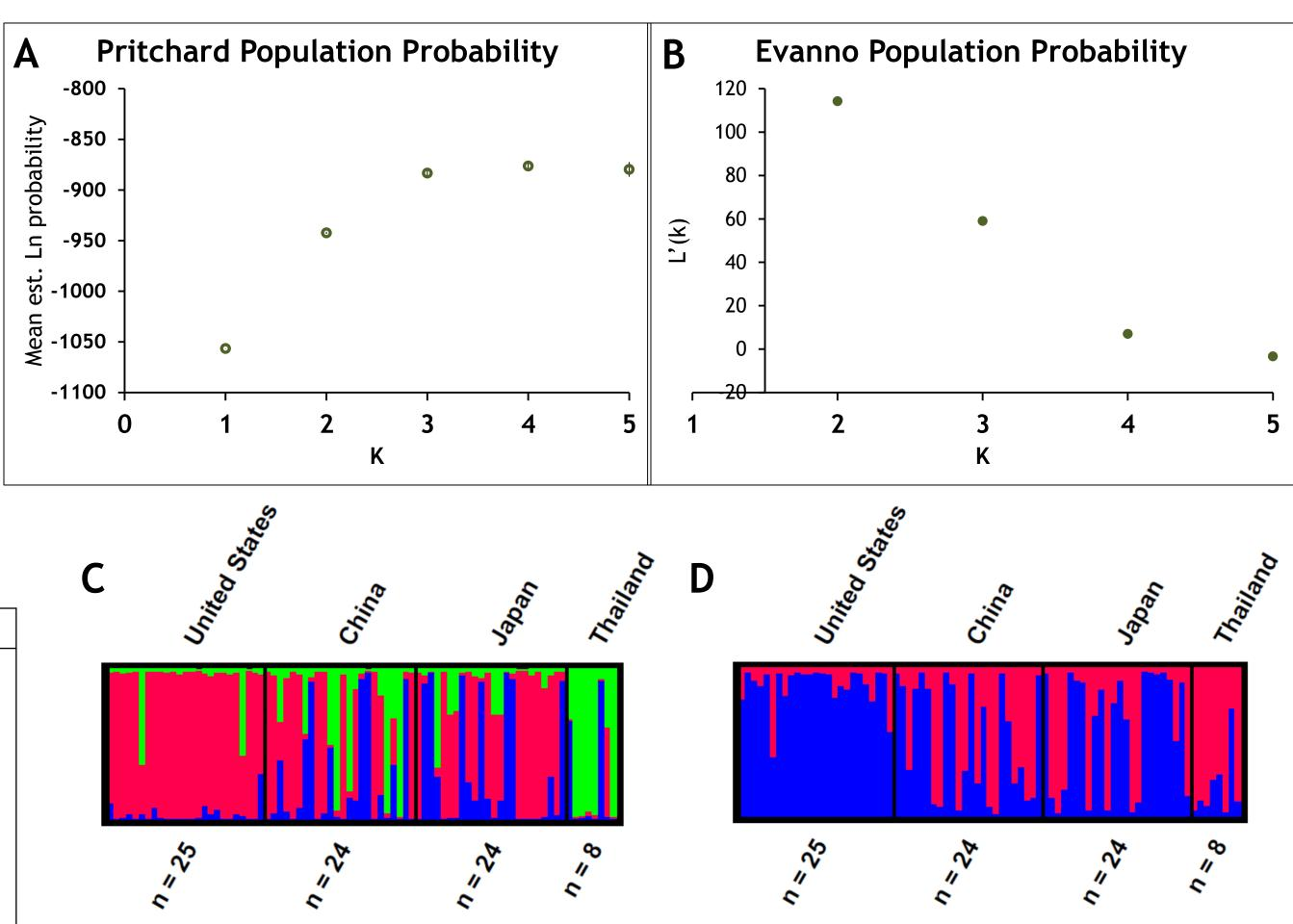
Results

Primer	Tail / Dye	Exp. Size	Obs. Size	Motif
PLcpp27_7	M13/6FAM	~100	100-130	СТТ
PL27PP2_4	M13/6FAM	~120	110-150	GCT
PL27PP2_5	M13/6FAM	~120	130-150	СТТ
PL27PP2_3	M13A/VIC	~230	170-260	AAG
PL27PP2_10	M13A/VIC	~300	290-340	GGT
PL27PP2_13	M13A/VIC	~270	100-300	GCT
PL27PP2_8	M13A/VIC	~340	350-370	GGT

Locus	United States			Asia		
	AP	Obs. Het.	Exp. Het.	ΑΡ	Obs. Het.	Exp. Het.
PLcpp27_7	6	0.522	0.744	9	0.651	0.803
PL27PP2_4	6	0.583	0.625	8	0.408	0.723
PL27PP2_5	2	0.040	0.040	6	0.159	0.289
PL27PP2_3	3	0.913	0.530	5	0.839	0.666
PL27PP2_10	5	0.680	0.513	8	0.410	0.750
PL27PP2_13	5	0.200	0.191	6	0.119	0.321
PL27PP2_8	_*	-	-	6	0.122	0.433
Mean	4.50	0.490	0.441	6.86	0.387	0.569
(SD)	(1.64)	(0.320)	(0.269)	(1.46)	(0.279)	(0.216)

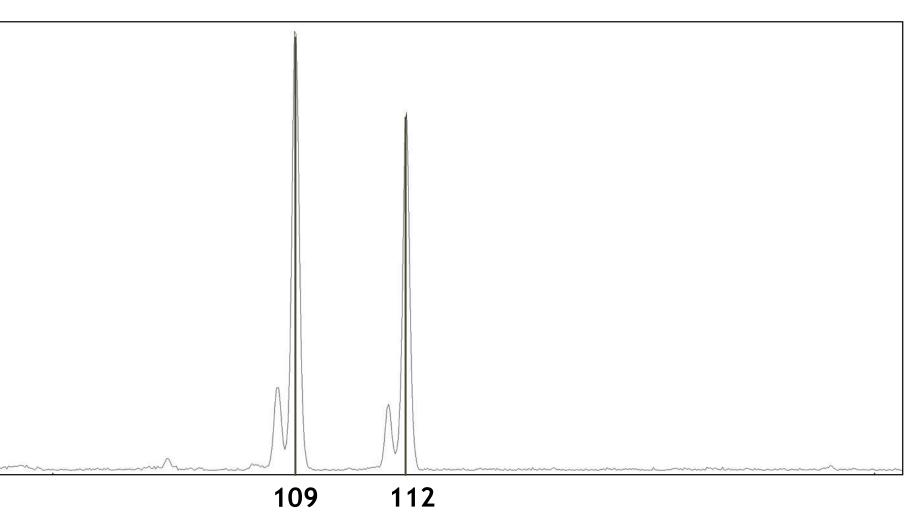
Figures: (*bottom*) Pairwise F_{ST} (Fixation Statistic) data between populations in the U.S., China, Japan, and Thailand. Sewall Wright F_{sT} cutoffs are 0-0.05 (little), 0.05-0.15 (moderate), 0.15-0.25 (great), 0.25+ (very great). p-values are listed in parentheses (*left a*) Cluster assignment based on Pritchard 2000, table generated by Structure Harvester; (*left b*) Cluster assignment based on Evanno 2005, table generated by Structure Harvester; (bottom-left c) Population structure for *Pueraria montana* with K=3, graphic generated using *distruct* (Rosenberg 2004); (bottom*left d*) Population structure for *Pueraria montana* with K=2 (Rosenberg 2004)











Figures: (*top-left*) Table of the seven microsatellite loci that were successfully used all the way to the preliminary population genetics test. Sizes list in base pairs. Observed sizes are rounded; (bottom-left) AP = number of observed alleles per loci, Obs. Het./Exp. Het. = observed and expected heterozygosity. *PL27PP2_8 loci was completely non-polymorphic for United States samples

(top) example of a good signal primer amplification for a polymorphic microsatellite locus as viewed in GeneMapper



Blaustein, R. (2001). Kudzu's invasion into Excoffier, L. and Lischler, H.E.L (2010). Arlequin Southern United States life and culture. *The Great* suite ver 3.5: a new series of programs to perform *Reshuffling: Human dimensions of invasive species,* population genetics analyses under Linux and 55-62. Windows. *Molecular Ecology Resources* 10: 564-

Culley, T.M., Stamper, T.I., Stokes, R.L., Brzyski, J.R., 567. Forseth Jr., I.N. and Innis, A.F. (2004). Kudzu Hardiman, N.A., Klooster, M.R., and Merritt, B.J. (2013). An Efficient Technique for Primer (Pueraria montana): History, Physiology, and Development and Application that Integrates Ecology Combine to Make a Major Ecosystem Fluorescent Labeling and Multiplex PCR. Threat. Critical reviews in Plant Sciences, 23:401-Applications in Plant Sciences, 1 413. Miller, J.H., and Edwards, B. (1983). Kudzu: Where did it come from? And how can we stop it?. Southern Journal of Applied Forestry, 7:165-169 **Pritchard**, J.K., Stephens, M., and Donnelly, P. (2000). Inference of Population Structure Using Multilocus Genotype Data. Genetics 155:945-959. Rosenberg, N.A. (2004). DISTRUCT: a program for the graphical display of population structure.

Earl, D.A. and vonHoldt, B.M. (2012). STRUCTURE HARVESTER: a website and program for visualizing STRUCTURE output and implementing the Evanno method. Conservation Genetics Resources, 2:359-361. Evanno, G., Regnaut, S., and Goudet, J. (2005). Detecting the number of clusters of individuals using the software STRUCTURE: a simulation study. *Molecular Ecology,* 14:2611-2620. Molecular Ecology Notes, 4:137-138.

University of Missouri

Discussion

The primary goal of my project was to test the laboratory effectiveness of primer sequences designed from microsatellites in the transcriptomic library of Pueraria montana as genetic markers. Beginning with 30 potential loci, only 7 were successfully used for genotyping and data analysis. Markers were abandoned for various reasons including: amplification of non-target sequences, incapability with our PCR protocol, and lack of polymorphism. Many of these issues can likely be solved via methods troubleshooting, but were not addressed due to the time frame of the project.

A small-scale population genetics study of 81 *Pueraria montana* samples from the U.S. and Asia was used to demonstrate the applications of these new microsatellite markers. Though the sample size and number of loci are too small to draw novel conclusions, the data support previous studies that show U.S. kudzu populations to be genetically diverse. The data were also used to generate a potential population structure for the two different continents.

Future Work

• Revisiting designed primers that were not successful in this particular project

• Screening the characterized microsatellites across a much larger sample size to increase the power of our population structure results

• Examining the geographical variances within country subpopulations

• Attempting to apply these microsatellites to genetic studies on related species in the genus *Pueraria*

Acknowledgements

Special thanks to: Virginia Power, Gene Hunt, and Liz Cottrell for directing the NHRE program; to Maggie Halloran for sequencing work; and to Nikki Vollmer for assistance with data analysis

NSF EAR-106292

References